

# Acknowledgements

*Synthetic Scorecard: Building the Future of Biology* has been a multi-year collaborative venture with the generous support, help, and time of many organizations and individuals.

Dr. Natalie Kuldell teaches at the Massachusetts Institute of Technology in Biological Engineering. She is also founder and president of the BioBuilder Educational Foundation, a nonprofit organization that extends MIT's teaching approach in Biological Engineering and Synthetic Biology by providing modular curriculum and professional development for high school teachers. Dr. Kuldell has lead multiple professional development sessions about synthetic biology in which the curriculum team has team has participated, been a resource, and continues in her roles as mentor and advocate for the writers and curriculum.

Dr. Kathryn Hart is a research instructor in the department of biochemistry and molecular biophysics at Washington University in St. Louis. Members of the curriculum team have participated in Dr. Hart's multiple professional development sessions regarding synthetic biology. She continues to share her lab resources, her mentorship, and advocacy for the curriculum and its participants.

Barbara Bielec, K-12 Program Director from Biopharmaceutical Technology Center, participated in initial curriculum development discussions and provided developmental guidelines and skill progressions.

Glenbard East High School's Tom Martinez has shared lab space, time, equipment, and knowledge throughout the development of the curriculum, which allowed activities to be tested.


Northwestern University has contributed much assistance from their BCOE (Biotechnology Center of Excellence) and OSEP (Office of STEM Education Partnerships) Divisions. Taylor Page, Dr. Emily Hood Ferrin, and Dr. Kai Orton have lent their expertise and ideas in the areas of chemistry, biotechnology, and bioinformatics.

Melinda Huff from Cynmar has graciously supplied a variety of materials so that activities could be tested.

Leigh Brown from BioRad provided many suggestions and alternatives to bring ideas to fruition.







# **Curricular Objectives**

- Develop an awareness of the discipline of synthetic biology.
- Identify applications of synthetic biology.
- Refine skills necessary to carry out procedures related to biotechnology and synthetic biology.
- Engage in and evaluate modeling and simulations.
- Use real world data.

# **Background Information**



Synthetic biology is a young field with promises of finding solutions to issues such as water and environmental pollution, making more nutritional food, treating cancer and other medical conditions, cleaner energy, and improving computer power. Biologists, electrical engineers, and computer scientists merged forces to develop

this venture. Taking the approach of design, test, build enables participants to work together to develop methods of standardization, abstraction, and synthesis that are used while engineering biological systems. The genetic code of G, A, T, C can be written and programmed at the cellular level inexpensively with a predictable outcome. In order for this coding to occur, DNA must be able to be sequenced and synthesized.

These processes and others require specialized equipment and protocols that have been shared with biotechnology. All of this has helped to develop a registry of standardized parts available for use in assemblies. This database has been developed through an international effort. <u>http://biobricks.org/about-foundation/</u>. As the field of synthetic biology expands, so will the parts registry and applications of this technology.

#### **Resource:**

Kuldell, Natalie, "Synthetic Biology," *Backgrounders*, SENCER, Science Education for New Civic Engagements and Responsibilities, n.d. Web. 7 April 2015.

This material has been generously made available by SENCER (Science Education and New Civic Engagements and Responsibilities), a national National Science Foundation-supported initiative of the National Center for Science and Civic Engagement. For more information, please visit <u>www.SENCER.net</u>





## **Next Generation Science Standards (NGSS)**

- **3-5-ETS1-1** Define a simple design problem reflecting a need or a want that includes specified criteria for success and constraints on materials, time, or cost.
- **3-5-ETS1-2** Generate and compare multiple possible solutions to a problem based on how well each is likely to meet the criteria and constraints of the problem.
- **3-5-ETS1-3** Plan and carry out fair tests in which variables are controlled and failure points are considered to identify aspects of a model or prototype that can be improved.
- **MS-ETS1-3** Analyze data from tests to determine similarities and differences among several design solutions to identify the best characteristics of each that can be combined into a new solution to better meet the criteria for success.
- **MS-ETS1-4** Develop a model to generate data for iterative testing and modification of a proposed object, tool, or process such that an optimal design can be achieved.
- **HS-LS1-1** Construct an explanation based on evidence for how the structure of DNA determines the structure of proteins which carry out the essential functions of life through systems of specialized cells.
- **HS-LS1-2** Develop and use a model to illustrate the hierarchical organization of interacting systems that provide specific functions within multicellular organisms.

#### Next Generation Science Standards Reference:

NGSS Lead States. 2013. Next Generation Science Standards: For States, By States. Washington, DC: The National Academies Press.

### **NGSS Science and Engineering Practices**

- **SEP1:** *Asking questions and defining problems.*
- **SEP2:** *Developing and using models.*
- **SEP3:** *Planning and carrying out investigations.*
- **SEP4:** *Analyzing and interpreting data.*
- **SEP5:** *Using mathematics and computational thinking.*
- **SEP6:** Constructing explanations and designing solutions.
- **SEP7:** *Engaging in argument from evidence.*

**SEP8:** *Obtaining, evaluating, and communicating information.* 







### **Common Core State Standards Mathematics**

- **3.NF.A.1** Understand a fraction 1/b as the quantity formed by 1 part when a whole is partitioned into b equal parts; understand a fraction a/b as the quantity formed by a parts of size 1/b.
- **3.MD.C.6** Measure areas by counting unit squares (square cm, square m, square in, square ft, and improvised units).
- **4.MA.A.1** Know relative sizes of measurement units within one system of units including km, m, cm; kg, g; lb, oz.; l, ml; hr, min, sec. Within a single system of measurement, express measurements in a larger unit in terms of a smaller unit.
- **4.OA.C.5** Generate a number or shape pattern that follows a given rule. Identify apparent features of the pattern that were not explicit in the rule itself.
- **4.NF.C.7** Compare two decimals to hundredths by reasoning about their size. Recognize that comparisons are valid only when the two decimals refer to the same whole. Record the results of comparisons with the symbols >, =, or <, and justify the conclusions, e.g., by using a visual model.
- **5.NBT.A.2** Explain patterns in the number of zeros of the product when multiplying a number by powers of 10, and explain patterns in the placement of the decimal point when a decimal is multiplied or divided by a power of 10. Use whole-number exponents to denote powers of 10.
- **5.MD.A.1** Convert among different-sized standard measurement units within a given measurement system (e.g., convert 5 cm to 0.05 m), and use these conversions in solving multi-step, real world problems.
- **5.G.A.1** Use a pair of perpendicular number lines, called axes, to define a coordinate system, with the intersection of the lines (the origin) arranged to coincide with the 0 on each line and a given point in the plane located by using an ordered pair of numbers, called its coordinates. Understand that the first number indicates how far to travel from the origin in the direction of one axis, and the second number indicates how far to travel in the direction of the second axis, with the convention that the names of the two axes and the coordinates correspond (e.g., x-axis and x-coordinate, y-axis and y-coordinate).
- **5.G.A.2** Represent real world and mathematical problems by graphing points in the first quadrant of the coordinate plane, and interpret coordinate values of points in the context of the situation.





- **6.RP.A.3c** Find a percent of a quantity as a rate per 100 (e.g., 30% of a quantity means 30/100 times the quantity); solve problems involving finding the whole, given a part and the percent.
- **6.RP.A.3d** Use ratio reasoning to convert measurement units; manipulate and transform units appropriately when multiplying or dividing quantities.

### **Common Core Mathematical Practices**

MP1: Make sense of problems and persevere in solving them.
MP2: Reason abstractly and quantitatively.
MP3: Construct viable arguments and critique the reasoning of others.
MP4: Model with mathematics.
MP5: Use appropriate tools strategically.
MP6: Attend to precision.
MP7: Look for and make use of structure.
MP8: Look for an express regularity in repeated reasoning.

### **Common Core State Standards ELA/Literacy**

- **SL.6-8.5** Integrate multimedia and visual displays into presentations to clarify information, strengthen claims and evidence, and add interest.
- **SL.4.2** Paraphrase portions of a text read aloud or information presented in diverse media and formats, including visually, quantitatively, and orally.
- **SL.4.4** *Report on a topic or text, tell a story, or recount an experience in an organized manner, using appropriate facts and relevant, descriptive details to support main ideas or themes; speak clearly at an understandable pace.*
- SL.5.1 Engage effectively in a range of collaborative discussions (one-on-one, in groups, and teacher-led) with diverse partners on grade 5 topics and texts, building on others' ideas and expressing their own clearly.
- **SL.5.2** Summarize a written text read aloud or information presented in diverse media and formats, including visually, quantitatively, and orally.





- **SL.5.4** *Report on a topic or text or present an opinion, sequencing ideas logically and using appropriate facts and relevant, descriptive details to support main ideas or themes; speak clearly at an understandable pace.*
- **SL.8.5** Integrate multimedia and visual displays into presentations to clarify information, strengthen claims and evidence, and add interest.
- **RI.4.1** *Refer to details and examples in a text when explaining what the text says explicitly and when drawing inferences from the text.*
- **RI.4.3** *Explain events, procedures, ideas, or concepts in a historical, scientific, or technical text, including what happened and why, based on specific information in the text.*
- **RI.4.5** Describe the overall structure (e.g., chronology, comparison, cause/effect, problem/solution) of events, ideas, concepts, or information in a text or part of a text.
- **RI.4.7** Interpret information presented visually, orally, or quantitatively (e.g., in charts, graphs, diagrams, time lines, animations, or interactive elements on Web pages) and explain how the information contributes to an understanding of the text in which it appears.
- **RI.5.3** *Explain the relationships or interactions between two or more individuals, events, ideas, or concepts in a historical, scientific, or technical text based on specific information in the text.*
- **RI.5.4** Determine the meaning of general academic and domain-specific words and phrases in a text relevant to a grade 5 topic or subject area.
- **RI.5.7** Draw on information from multiple print or digital sources, demonstrating the ability to locate an answer to a question quickly or to solve a problem efficiently.
- **RI.6.7** Integrate information presented in different media or formats (e.g., visually, quantitatively) as well as in words to develop a coherent understanding of a topic or issue.
- **RST.6-8.3** Follow precisely a multistep procedure when carrying out experiments, taking measurements, or performing technical tasks.
- **RST.6-8.4** Determine the meaning of symbols, key terms, and other domain-specific words and phrases as they are used in a specific scientific or technical context relevant to grades 6-8 texts and topics.
- **RST.6-8.7** Integrate quantitative or technical information expressed in words in a text with a version of that information expressed visually (e.g., in a flowchart, diagram, model, graph, or table).





- **RL.4.2** Determine a theme of a story, drama, or poem from details in the text; summarize the *text*.
- **RL.4.4** Determine the meaning of words and phrases as they are used in a text, including those that allude to significant characters found in mythology (e.g., Herculean).
- **RL.5.4** Determine the meaning of words and phrases as they are used in a text, including figurative language such as metaphors and similes.
- **W.4.9** Draw evidence from literary or informational texts to support analysis, reflection, and research.
- **W.5.1.C** *Link opinion and reasons using words, phrases, and clauses (e.g., consequently, specifically).*
- **W.5.2** Write informative/explanatory texts to examine a topic and convey ideas and information clearly.
- **W.5.8** *Recall relevant information from experiences or gather relevant information from print and digital sources; summarize or paraphrase information in notes and finished work, and provide a list of sources.*
- WHST.6-8.1 Write arguments focused on discipline-specific content.
- **WHST.6-8.9** Draw evidence from informational texts to support analysis reflection, and research.

#### **Common Core Mathematics and ELA Standards Reference:**

Authors: National Governors Association Center for Best Practices, Council of Chief State School Officers.


Title: Common Core State Standards.

Publisher: National Governors Association Center for best Practices, Council of Chief State School Officers, Washington D.C.

Copyright Date: 2010







# **Unit Summaries**



 $\mathbf{B} + \mathbf{E} = \mathbf{SB}$  encourages students to examine their ideas and perceptions about biology and engineering as they predict how these disciplines could possibly work together in the field called synthetic biology. Potential applications of this field are explored in this introduction to the curriculum.

DNA may be small compared to a human, yet compared to an individual cell the amount of DNA contained within the cell is multiple times the length of cell. Experiencing a logarithmic scale ranging from nanometers to kilometers, accompanied with visual cues, will allow students to gain perspective of scale involved in **Come Scale Away**.

Just as programming exists for computers, it also exists for biologic systems. **Scratch Cat Fever** enables students to investigate the concept of abstraction. Through a series of programming experiences they will explore inputs and outputs, programming and sequencing of scripts, and creating a program to obtain a specific outcome.

At the heart of synthetic biology is the development of new biologic systems through the insertion of standardized parts into cells to make novel products. Learning to manipulate a database of simulated biological units encourages students to imagine potential products that could be designed. After manipulating the needed building blocks, students will assemble multiple innovative products using this simulation in **Standardized Parts**.

Biotechnology provides the skills needed to complete many of the tasks to carry out the work of synthetic biologists, including the growing of needed cells. In **Streaking**, techniques needed to culture yeast cells will be practiced and employed as students culture samples. Various treatments will be applied to yeast cultures to test for any effects on growth of the yeast cultures.

Cells go through various stages of growth throughout their life cycles. Characteristics help to identify each of these phases. **Pop Culture** provides a variety of activities, both quantitative and qualitative, for students to explore this logistical growth process.

**Protein Power** introduces students to the abundance, significance, wide range, and critical aspect of proteins at the cellular level through a card game. Making models of proteins furthers the complex and intricate world of proteins.

Models are built to gain perspective on how DNA is transcribed and translated. The importance of proteins continues in **TAG...You're It**. Students are introduced to the science behind the proteins: DNA transcription to messenger RNA and translation of the mRNA by ribosomes into the amino acid sequence which form a necessary protein. The importance of the sequencing of the four nitrogenous bases that form the various amino acids is explored through several activities in this unit.





Purification of proteins needs to occur for researchers to use specific proteins. **Separation Anxiety** provides a series of inquiry activities which engage students in a multi-step simulation of purifying for a particular protein. First, students explore tools and the tools' efficiency; second, students practice extracting a protein of interest, and lastly assess the quality of their plan.


There are other methods of separating materials based on their characteristics, including chromatography and gel electrophoresis. **How Are 'Hue'?** engages students in learning the lab skills needed to successfully carry out these practices, including pipetting, while investigating the composition of various materials.






*Chasing Vermeer*, about an international art scandal based in Chicago, sets the stage for the culminating activity. Next, students are immersed in solving an art crime. Using biosensors and the lab techniques they have learned, they need to determine, are the paintings real or forgeries? Evidence will be

presented to the Museum Board during The Heist.







# **Unit Objectives**

### B + E = SB

- Generate ideas about the work and roles of biologists and engineers.
- Make inferences about the potential applications for the field of synthetic biology.
- Describe and communicate ideas about synthetic biology.
- Listen to others' presentations.

### **Come Scale Away**

- Analyze a series of objects on the basis of their length from smallest to largest given a set of photos not to scale.
- Explain the meaning of the metric prefixes kilo-, milli-, micro-, and nano-, in terms of powers of 10.
- Model the length of DNA in an *E. coli* bacterium.
- Discuss the use of models including their benefits and limitations.

### Scratch Cat Fever

- Determine a series of mathematical and other functions by observing a set of input/output values.
- Investigate the sequencing of various computer programming scripts to achieve a desired outcome.
- Carry out a series of directions or procedures.
- Create a computer program using an online visual programming platform to achieve a desired outcome.

### **Standardized Parts**

- Construct a specific set of directions to move a hypothetical robot from one location to another location.
- Identify and explain the relationship between giving directions and developing systems within synthetic biology.
- Use a database to collect information and standardized parts in order to develop synthetic biological units.
- Develop synthetic biological units to be placed within a hypothetical E.coli cell by incorporating the use of plasmids, terminators, promoters, ribosome binding sites, open reading frames, and coding sequences.
- Discuss how the development of these biological units relies upon the arrangement of standardized parts in an effort to perform an intended function.





### Streaking

- Use models to practice culturing techniques for growing yeast.
- Use techniques to grow yeast colonies.
- Design an experiment to evaluate effects of treatments on yeast growth.
- Predict the outcome of treatments on yeast growth.
- Collect, analyze, interpret, and explain data.
- Measure and quantify colony growth.

### **Pop Culture**

- Describe graphically the growth pattern of kernels of popcorn over time based on auditory data.
- Gather data on kernels popped over time and use the resulting graph to identify different phases of "growth" in number of popped kernels.
- Analyze scientific data on the growth of yeast in a liquid culture medium and compare/contrast to popcorn data.
- Discuss the use of models including their benefits and limitations.
- Identify stages of cell growth.
- Measure, collect, analyze, classify, and interpret data.
- Defend, explain, and communicate ideas based on evidence.

#### **Protein Power**

- Interpret, classify and evaluate proteins according to functions.
- Defend their decisions based on evidence.
- Model protein folding.
- Predict the effects of misfolded proteins.

### TAG...You're It

- Construct models of the processes of transcription and translation.
- Evaluate the modeling process.
- Describe amino acids.
- Represent and interpret protein chains.
- Identify and evaluate strategies to solve a problem.

### **Separation Anxiety**

- Investigate and test tools for separating proteins.
- Design, test, and refine a plan for separating proteins.
- Collect, measure, analyze, interpret, and communicate results.
- Evaluate models based on evidence.
- Collaborate to determine parameters of evaluating results.



### How Are 'Hue'?

- Apply knowledge of biotechnology skills and practices by performing electrophoresis to resolve the colored dye molecules within a sample.
- Conduct a scientific experiment by precisely following a multistep procedure and performing technical tasks.
- Identify a location on the coordinate plane by using an ordered pair of values, in reference to perpendicular number lines, called axes.
- Perform biotechnology skills in a simulated application using fixed volume micropipettes and a coordinate grid system.

### The Heist

- Read and discuss a piece of fiction.
- Identify key characters and events.
- Describe applications and techniques of synthetic biology and biotechnology.
- Conduct experimentation on samples to generate data.
- Collect, analyze, evaluate, interpret, and compare data.
- Communicate, present, and defend results based on data.
- Develop and present a multi-media presentation plan.

