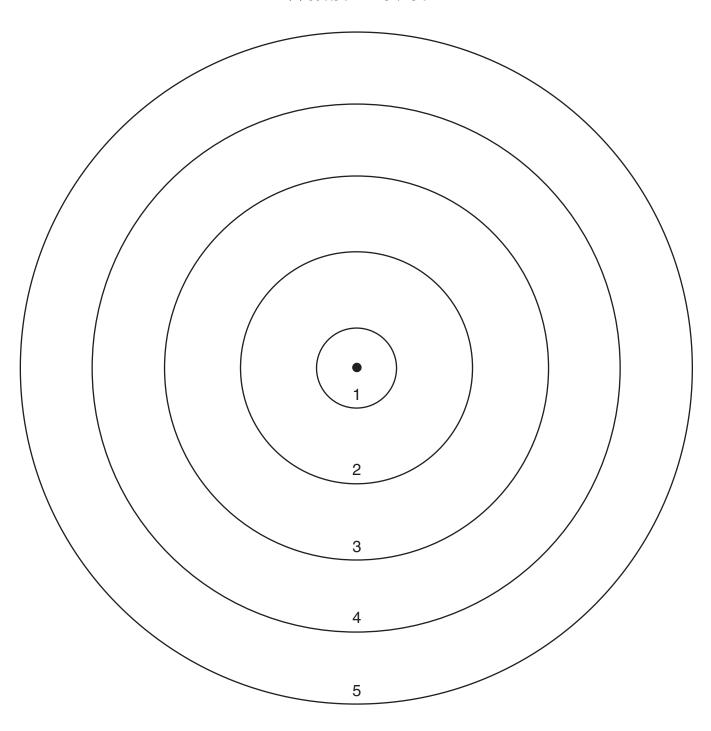
Name: _____

Quantum Leap Target Sheet

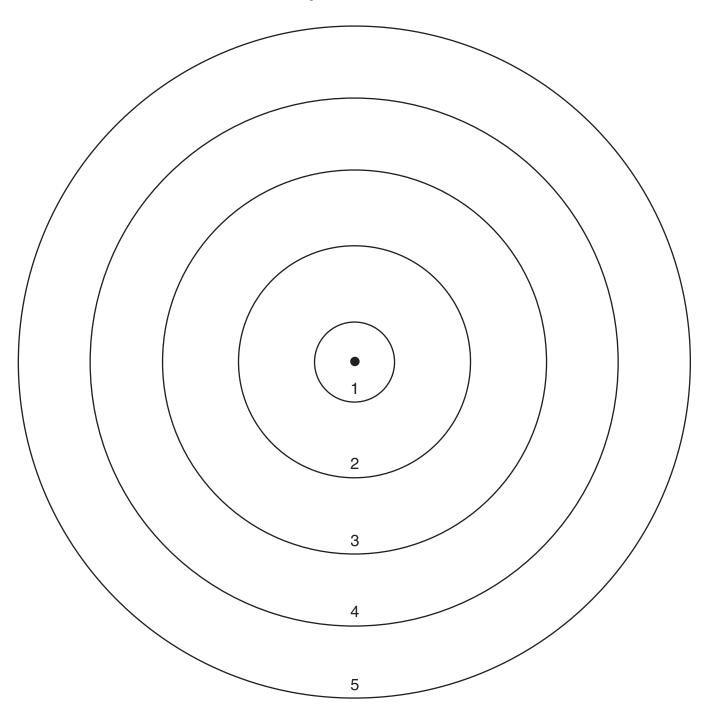
Waist-Level



Name: _____

Quantum Leap Target Sheet

Eye-Level



6



Name

Quantum Leap Data Sheet

Waist-Level

Tally Box		

Eye-Level


Tally Box			


Area #	# of Hits
1	
2	
3	
4	
5	
6	

Area #	# of Hits
1	
2	
3	
4	
5	
6	

Quantum Leap Graph Sheet

Waist-Level





Eye-Level

Quantum Leap Post-Lab Questions

Answer the following questions in the space provided below. Attach additional paper, if necessary.

1.	Which area on each target sheet (Areas 1–6) received the most hits?
2.	Why don't all the marbles dropped from a specified height land in the same spot?
3.	As the distance from the nucleus (bull's-eye) increases, what happens to the probability of finding an electron (marble)?
4.	What is the overall shape that the spots made on the target sheet? What differences can be seen between the waist-level target sheet and the eye-level target sheet?
5.	Compare the heights of the bars on the waist-level graph and the eye-level graph. Explain the shift in the heights of the bars toward or away from the origin (Area 1).
6.	Is there any way to predict the exact location of any one marble drop on the target? Explain.
7.	Describe the relationship between the energy of an electron (drop height), and its probable distance (area number) away from the nucleus of an atom (bull's-eye).